2019 Cohort

Submitted by Jade Erickstad

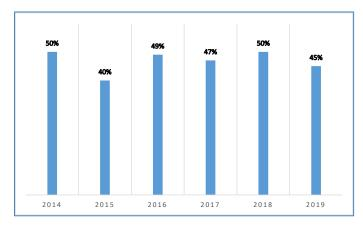
#### **IPEDS Graduation Rate**

Graduation Rates is an annual component of IPEDS. The graduation rate is calculated by dividing the number of full-time, first-time, degree-seeking students who completed their program within 150 percent of normal time by the total number of students entering as full-time, first-time, degree-seeking students during the fall semester (cohort).

### **2019 Cohort Graduation Rate**

The 2019 Cohort is the number of first-time, full-time students who began seeking a degree in the fall of 2019 and completed the degree by August 31, 2022.

LRSC's 2019 Cohort consists of 198 students, of which 89 graduated within 150% of normal time. This results in a graduation rate of 45%, which is a 5% decrease from the 2018 Cohort. Below is a five-year comparison of graduation rates for LRSC.

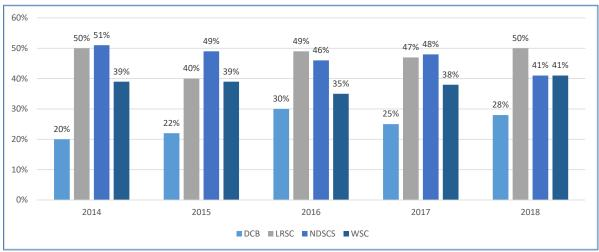


## **IPEDS Cohort Transfer Out Rate**

Of the 198 students in the 2019 Cohort, 47 transferred to another institution for a transfer out rate of 24%. The institution most commonly transferred to was UND, with 20 of the 47 students transferring there.

### **NDUS Community College Comparison**

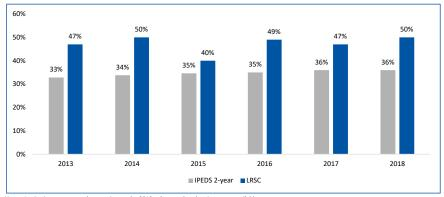
Below is a six-year comparison of graduation rates between LRSC and NDUS community colleges.



Notes: (1) institutions are currently reporting on the 2019 Cohort so that data is not yet available. (2) Bismarck State College reports to IPEDS as a four-year institution, so comparative data is not available.

## **IPEDS National Comparison**

Below is a five-year comparison of graduation rates between LRSC and all two-year postsecondary institutions as reported to IPEDS.



Notes: Institutions are currently reporting on the 2019 cohort so that data is not yet available.

## **IPEDS Graduation Rate by Program**

Program	# Students in IPEDS Cohort	# Students Graduated	Graduation Rate
Accounting/Business Administration	17	9	53%
American Sign Language	2	1	50%
Associate Degree Nurse	0	0	-
Automotive Technology	8	2	25%
Early Childhood Education	8	4	50%
Fitness Trainer Technician	6	4	67%
Information Technology	6	4	67%
Law Enforcement	7	2	29%
Liberal Arts	87	26	30%
Licensed Practice Nursing	26	14	54%
Marketing	0	0	-
Peace Officer Training	4	4	100%
Precision Agriculture	12	8	67%
Simulation Technology	11	9	82%
Speech Language Pathology	1	0	-
Wind Energy	3	2	67%
Total	198	89	45%

# **IPEDS Graduation Rate by Athletic Team**

Program	# Students in IPEDS Cohort	# Students Graduated	Graduation Rate
Baseball	8	6	75%
Basketball, Men	8	2	25%
Basketball, Women	6	4	67%
Softball	7	6	86%
Volleyball	8	5	63%

# **IPEDS Graduation Rate for On-Campus Housing**

Of the 198 students in the 2019 Cohort, 92 lived in the residence halls. Of those 92 students, 48 students graduated for a graduation rate of 52%.